

PHOTON IS OUR BUSINES!



# **Mini-spectrometer**

TG series

C11118GA

# Long-wavelength type (to 2.55 $\mu$ m) near-infrared mini-spectrometer

Hamamatsu TG series mini-spectrometers are polychromators integrated with optical elements and an image sensor. Light to be measured is guided into the entrance port of TG series through an optical fiber and the spectrum measured with the built-in image sensor is output from the USB port to a PC for data acquisition. The C11118GA has sensitivity extending to longer wavelengths (up to  $2.55 \, \mu m$ ) than the existing C9914GB (up to  $2.2 \, \mu m$ ). The C11118GA comes supplied with free evaluation software that allows setting measurement conditions, acquiring and saving data, and displaying graphs. Original measurement software can be designed on an end-user's side as DLL's function specification is disclosed.

#### Features

- Spectral response range: 0.9 to 2.55 μm
- **■** Compatible with USB 2.0 interface
- High throughput due to transmission grating made of quartz
- ➡ Highly accurate optical characteristics
- Low noise: cooled type
- Compact design for easy assembly
- Wavelength conversion factor\*1 is recorded in internal memory
- Compatible with external trigger

- Applications
- Measurement of C-H group absorption (2.3 μm band)
- **■** Soil analysis and component analysis

#### Optical characteristics (Ta=25 °C)

Parameter	Specification	Unit
Spectral response range	0.9 to 2.55	μm
Spectral resolution (spectral response half width)*2	20 max.	nm
Wavelength reproducibility*3	-0.8 to +0.8	nm
Wavelength temperature dependence	-0.08 to +0.08	nm/°C
Spectral stray light*2*4	-30 max.	dB

<sup>\*2:</sup> Depends on the slit opening. Values were measured with the slit listed in the table " - Structure".

#### **➡** Electrical characteristics (Ta=25 °C)

Parameter	Specification	Unit
A/D conversion	16	bits
Integration time*5	6 to 40000*6	μs
Interface	USB 2.0	-
USB bus power current consumption	250 max.	mA
Current consumption for cooling element (+5 V)*7	2.8 max.	Α
Current consumption for cooling fan (+12 V)*7	0.2 max.	А

<sup>\*5:</sup> Depends on the image sensor dark current.

<sup>\*1:</sup> A conversion factor for converting the image sensor pixel number into a wavelength is recorded in the module. A calculation factor for converting the A/D converted count into the input light intensity is not provided.

<sup>\*3:</sup> Measured under constant light input conditions, etc.

<sup>\*4:</sup> When monochromatic light of  $\lambda$ =1700 nm is input, spectral stray light is defined as the ratio of the count measured at the input wavelength, to the count measured at a wavelength 40 nm longer or shorter than the input wavelength.

<sup>\*6:</sup> Excluding defective pixels

<sup>\*7:</sup> Maximum value in steady state. Note that inrush current flows at start-up.

#### Structure

Parameter	Specification	Unit
Dimensions (W $\times$ D $\times$ H)	142 × 218 × 82	mm
Weight	1.7	kg
Image sensor	InGaAs linear image sensor (G9208-256W)	-
Number of pixels*8	256	pixels
Slit*9 (H × V)	140 × 500	μm
NA*10	0.22	-
Connector for optical fiber	SMA905D	-
Image sensor cooling temperature	-20	°C

<sup>\*8:</sup> Up to 3 discontinuous defective pixels might exist (when inspecting at low gain). Defective pixels are those whose electrical and optical characteristics do not meet our specifications.

#### **■** Absolute maximum ratings

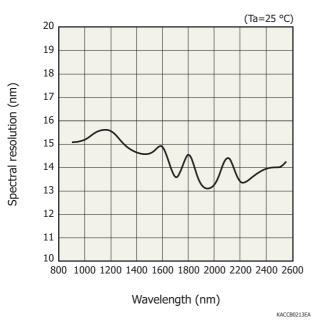
Parameter	Value	Unit
Operating temperature*11	+5 to +35 (+5 to +30*12)	°C
Storage temperature*11	-20 to +70	°C

<sup>\*11:</sup> No dew condensation

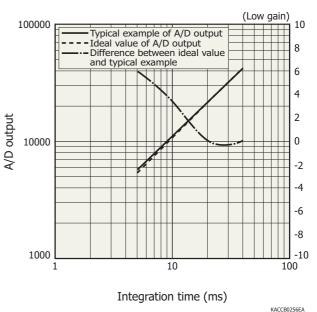
When there is a temperature difference between a product and the surrounding area in high humidity environment, dew condensation may occur on the product surface. Dew condensation on the product may cause deterioration in characteristics and reliability.

Note: Exceeding the absolute maximum ratings even momentarily may cause a drop in product quality. Always be sure to use the product within the absolute maximum ratings.

### Spectral resolution vs. wavelength (typical example)



#### Linearity (typical example)



A/D output is the output with dark output is subtracted when light is input. The difference between the ideal value and typical example contains a measurement error. The smaller the A/D output, the larger the measurement error.

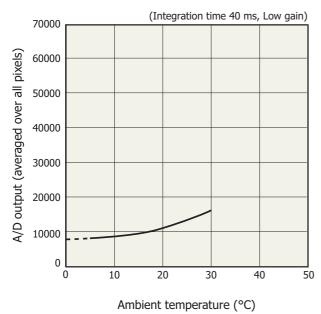
Difference between ideal value and typical example (%

<sup>\*9:</sup> Entrance slit aperture size

<sup>\*10:</sup> Numerical aperture (solid angle)

<sup>\*12:</sup> Range capable of cooling control

#### Dark output vs. ambient temperature (typical example)

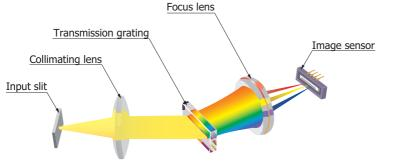


KACCB0257EA

A/D output is the sum of the sensor and circuit offset outputs and the sensor dark output.

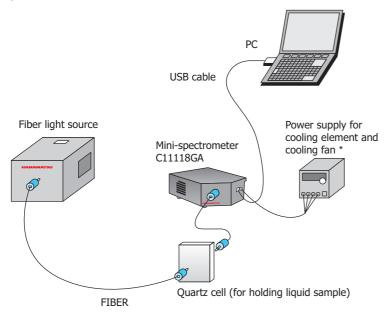
#### - Optical component layout

TG series mini-spectrometers use a transmission holographic grating made of quartz and precision optical components arranged on a rugged optical base, making it possible to deliver high throughput and highly accurate optical characteristics.



#### Connection example (transmission light measurement)

Light to be measured is guided into the entrance port of TG series through an optical fiber and the spectrum measured with the builtin image sensor is output through the USB port to a PC for data acquisition. There are no moving parts inside the unit so stable measurements are obtained at all times. An optical fiber that guides light input from external sources allows a flexible measurement setup.



<sup>\*</sup> External power supply should be prepared by the user.

KACCC0490EA

#### Evaluation software (supplied with unit)

Installing the evaluation software (SpecEvaluationUSB2.exe)\*13 into your PC allows running the following basic tasks:

- · Measurement data acquisition and save
- · Measurement condition setup
- · Module information acquisition (wavelength conversion factor, polychromator type, etc.)
- · Graphic display
- · Arithmetic function

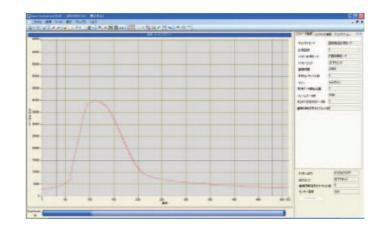
Pixel number to wavelength conversion Comparison calculation with reference data

(transmittance, reflectance)

Dark subtraction

Gaussian approximation

(peak position and count, FWHM)



Note: Up to 8 mini-spectrometers can be connected and used with one PC.

\*13: Compatible OS: Microsoft® Windows® 7 Professional SP1 (32-bit, 64-bit) Microsoft® Windows® 8 Professional (32-bit, 64-bit)

DLL for controlling hardware is also provided.

You can develop your own measurement programs by using a following software development environment.

Microsoft® Visual Studio® 2008 (SP1) Visual C++®

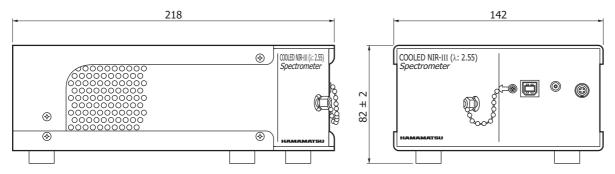
Microsoft® Visual Studio® 2008 (SP1) Visual Basic®

Note: Microsoft, Windows, Visual Studio, Visual C++ and Visual Basic are either registerd trademarks or trademarks of Microsoft Corporation in the United States and other countries.

#### **Mini-spectrometer**

TG series C11118GA

#### Dimensional outline (unit: mm)



Tolerance unless otherwise noted: ±1.0

Weight: 1.7 kg

KACCA0258ED

#### Accessories

- · USB cable
- · Dedicated software (evaluation software, DLL)
- · Power supply connector for cooling element and cooling fan (FGG0B304CLAD56 made by LEMO S.A.)

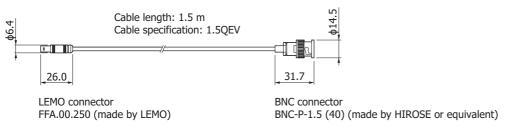
#### Options (sold separately)

· Optical fiber for light input

Type no.	Product name	Core diameter (µm)	Specification
A9763-01	Fiber for visible/near infared range	600	NA=0.22, length 1.5 m, connectorized SMA905D at both ends

· Coaxial cable for external trigger input A10670

Dimensional outline (unit: mm)



KACCA0220EB



## **→** Mini-spectrometer lineup

Type no.		Туре							Spe	ctra	al re	spoi	nse	rang	ge (	nm)	)				Spectral resolution max.	Image sensor
туре по.		туре	20	0	400	600	8	800	100	00	1200	14	100	1600	0 18	300	2000	2200	2400	2600	(nm)	Image sensor
C10082CA		TM-UV/VIS-CCD High sensitivity																			6	Back-thinned CCD
C10082CAH		TM-UV/VIS-CCD High resolution		2	00 t	o 800	0														1*	image sensor
C10082MD	meter	TM-UV/VIS-MOS Wide dynamic range																			6	CMOS linear image sensor
C10083CA	Mini-spectrometer TM series	TM-VIS/NIR-CCD High sensitivity																			8 (λ=320 to 900 nm)	Back-thinned CCD
C10083CAH	Mini-s TM se	TM-VIS/NIR-CCD High resolution			3	20 to	10	000													1* (λ=320 to 900 nm)	image sensor
C10083MD		TM-VIS/NIR-MOS Wide dynamic range		ľ		20 10															8	CMOS linear image sensor
C11697MB		TM-VIS/NIR-MOS-II Trigger-compatible																			8	High-sensitivity CMOS linear image sensor
C9404CA		TG-UV-CCD High sensitivity		100 to 4	ınn																3	Back-thinned CCD
C9404CAH	meter	TG-UV-CCD High resolution		100 10 7	100																1*	image sensor
C9405CB	Mini-spectrometer TG series	TG-SWNIR-CCD-II IR-enhanced				50	00 t	o 1:	100												5 (λ=550 to 900 nm)	IR-enhanced back-thinned CCD image sensor
C11713CA	Mini-s TG se	TG-RAMAN-I High resolution					5 <mark>0</mark> 0	to	600	)											0.3*	Back-thinned CCD image sensor
C11714CB		TG-RAMAN-II High resolution							7	90 	to 9	20									0.3*	IR-enhanced back-thinned CCD image sensor
C11482GA	ter	TG2-NIR Non-cooled type								0	00 t	0.1	700								7	
C9913GC	Mini-spectrometer TG series	TG-cooled NIR-I Low noise (cooled type)										0 1	/00								7	InGaAs linear
C9914GB	i-spec series	TG-cooled NIR-II Low noise (cooled type)											11	00 to	o 22	200					8	image sensor
C11118GA	Mir	TG-cooled NIR-III Low noise (cooled type)												900	to 2	255	0				20	
C13053MA	meter	TF-SWIR-MOS-II Compact, thin case				50	00 t	o 1:	100												3.5	High consists the
C13054MA	Mini-spectrometer TF series	TF-RAMAN Compact, thin case							7	90	to 9	20									0.4*	High-sensitivity CMOS linear image sensor
C13555MA	Mini-sp TF seri	TF-VIS-MOS-II Compact, thin case			340	0 to 8	330														3	image sensor
C11007MA	Mini-spectrometer   RC series	RC-VIS-MOS Spectrometer module			340	to 7	80														9	CMOS linear image sensor
C11008MA	Mini-spec RC series	RC-SWNIR-MOS Spectrometer module					640	to 1	1050												8	IR-enhanced CMOS linear image sensor

<sup>\*</sup> Typ.

For installation into mobile measuring equipment

Type no.	Туре	200	400	600	800	Spectr 1000			2200	2400	2600	Spectral resolution max. (nm)	Image sensor
C11009MA	RC-VIS-MOS Spectrometer head		340	to 78	0							9	CMOS linear image sensor
C11010MA	RC-SWNIR-MOS Spectrometer head			6	40 to	1050						8	IR-enhanced CMOS linear image sensor

For installation into mobile measuring equipment (ultra-compact)

Type no.	Туре	200	400	600	800	Specti 1000			2200	2400	2600	Spectral resolution max. (nm)	Image sensor
C11708MA	MS-SWNIR-MOS Spectrometer head Spectrometer head			6	40 to	1050						20	CMOS linear image sensor
C12666MA	Spectrometer head		340	to 78	30							15	CMOS linear image sensor
C12880MA	Spectrometer head		34	0 to 8	50							15	High-sensitivity CMOS linear image sensor

### **Mini-spectrometer**

TG series C11118GA

#### Related information

http://www.hamamatsu.com/sp/ssd/doc\_en.html

- Precautions
- · Disclaimer
- · Mini-spectrometers
- Technical information
- · Mini-spectrometers

Information described in this material is current as of February, 2016.

Product specifications are subject to change without prior notice due to improvements or other reasons. This document has been carefully prepared and the information contained is believed to be accurate. In rare cases, however, there may be inaccuracies such as text errors. Before using these products, always contact us for the delivery specification sheet to check the latest specifications.

The product warranty is valid for one year after delivery and is limited to product repair or replacement for defects discovered and reported to us within that one year period. However, even if within the warranty period we accept absolutely no liability for any loss caused by natural disasters or improper product use. Copying or reprinting the contents described in this material in whole or in part is prohibited without our prior permission.

# MAMATSU

www.hamamatsu.com

HAMAMATSU PHOTONICS K.K., Solid State Division

1126-1 Ichino-cho, Higashi-ku, Hamamatsu City, 435-8558 Japan, Telephone: (81) 53-434-3311, Fax: (81) 53-434-5184 1120-1 ICHINO-CRO, HigdsRin-Ku, HaffildfiadSu City, 435-858 Japan, Telephone: (81) 53-434-3311, FaX: (81) 53-434-31418
U.S.A.: Hamamatsu Corporation: 360 Foothill Road, Bridgewater, N.J. 08807, U.S.A., Telephone: (1) 908-231-0960, Fax: (1) 908-231-1218
Germany: Hamamatsu Photonics Deutschland GmbH: Arzbergerstr. 10, D-82211 Herrsching am Ammersee, Germany, Telephone: (49) 8152-375-0, Fax: (49) 8152-365-8
France: Hamamatsu Photonics France S.A.R.L.: 19, Rue du Saule Trapu, Parc du Moulin de Massy, 91882 Massy Cedex, France, Telephone: 33-(1) 69 53 71 00, Fax: 33-(1) 69 53 71 10
United Kingdom: Hamamatsu Photonics Uk Limited: 2 Howard Court, 10 Tewin Road, Welwyn Garden City, Hertfordshire AL7 1BW, United Kingdom, Telephone: (44) 1707-294888, Fax: (44) 1707-325777
North Europe: Hamamatsu Photonics Norden AB: Torshamnsgatan 35 16440 Kista, Sweden, Telephone: (46) 8-509-031-00, Fax: (46) 8-509-031-01
Italy: Hamamatsu Photonics Italia S.r.l.: Strada della Moia, 1 int. 6, 20020 Arese (Milano), Italy, Telephone: (39) 02-93581733, Fax: (39) 02-93581741
China: Hamamatsu Photonics (China) Co., Ltd.: B1201, Jiaming Center, No.27 Dongsanhuan Beilu, Chaoyang District, Beijing 100020, China, Telephone: (86) 10-6586-6006, Fax: (86) 10-6586-2866