

#### PHOTON IS OUR BUSINESS



# **Infrared LED**

L11913

# LED emitting collimated light for optical encoder

The L11913 is an infrared LED developed for optical encoders. Its irradiance is three times that of the previous product

### Features

Applications

Optical encoders

- Collimated light beam
- High output power
- High reliability

# **♣** Absolute maximum ratings (Ta=25 °C, unless otherwise noted)

Parameter	Symbol	Condition	Value	Unit
Reverse voltage	VR		5	V
Forward current	IF		80	mA
Forward current reduction rate	-	Ta>25 °C	0.8	mA/°C
Power dissipation	Р		160	mW
Operating temperature	Topr	No dew condensation*1	-30 to +85	°C
Storage temperature	Tstg	No dew condensation*1	-40 to +100	°C
Soldering conditions	-		260 °C or higher, within 5 s, at least 1 mm away from lead roots	-

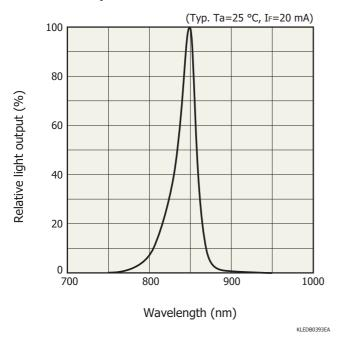
<sup>\*1:</sup> When there is a temperature difference between a product and the surrounding area in high humidity environment, dew condensation may occur on the product surface. Dew condensation on the product may cause deterioration in characteristics and reliability. Note: Exceeding the absolute maximum ratings even momentarily may cause a drop in product quality. Always be sure to use the product within the absolute maximum ratings.

#### **➡** Electrical and optical characteristics (Ta=25 °C)

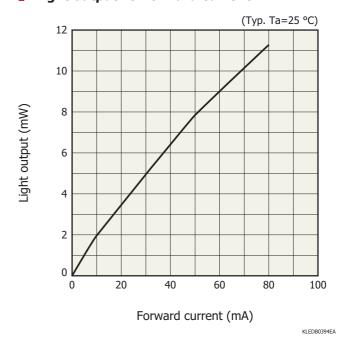
Parameter	Symbol	Condition	Min.	Тур.	Max.	Unit
Peak emission wavelength	λр	IF=20 mA	820	850	880	nm
Spectral half width	Δλ	IF=20 mA	-	25	-	nm
Light output*2	Pe	IF=20 mA	2.5	3.4	-	mW
Forward voltage	VF	IF=20 mA	-	1.45	1.7	V
Reverse current	IR	V <sub>R</sub> =5 V	-	-	5	μA
Light spot size*3	Bw	IF=20 ± 10 mA, L=13 mm, XY	3.8*4	4.3	6.0*4	mm
Cutoff frequency*5	fc	IF=20 ± 1 mA	10	20	-	MHz

- \*2: Measured with a photodiode (photosensitive area: φ8 mm) installed 25 mm away from LED stem undersurface
- \*3: Full width at half maximum, measured with an image sensor installed 13 mm away from LED stem undersurface
- \*4: Sorter value
- \*5: Frequency at which the optical output drops by 3 dB from that at 100 kHz

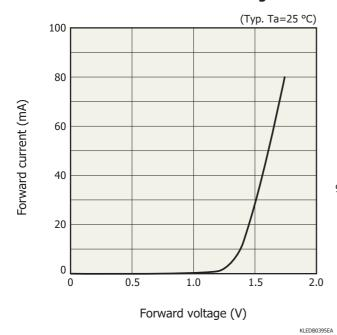
### **Emission spectrum**



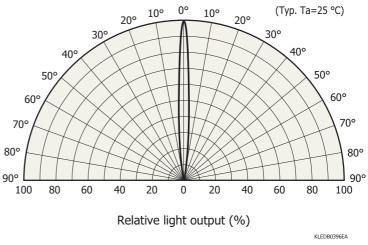
# Light output vs. forward current



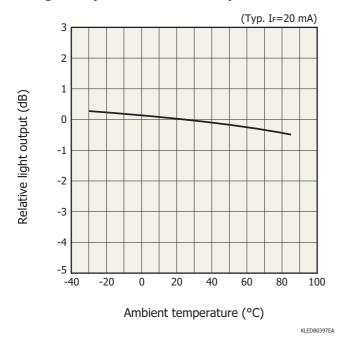
### Forward current vs. forward voltage



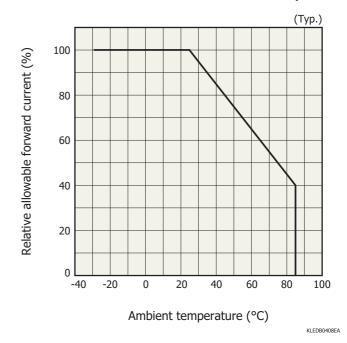
# **Directivity**



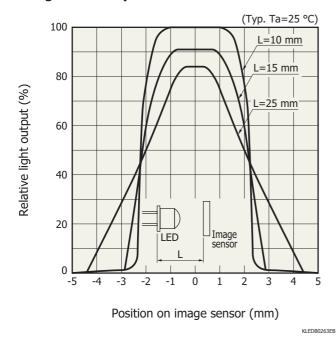
### Light output vs. ambient temperature



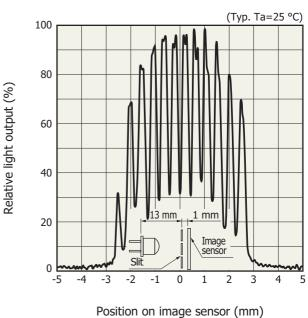
### - Allowable forward current vs. ambient temperature



## - Light intensity distribution

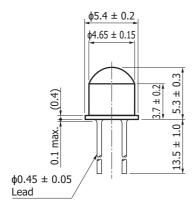


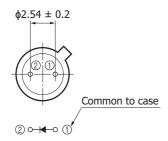
## Light intensity distribution (when slit is used)



KLEDB0399EA

### Dimensional outline (unit: mm)





Standard packing type: anti-static bag (100 pcs/pack)

#### Related information

www.hamamatsu.com/sp/ssd/doc\_en.html

- Precautions
- Disclaimer
- · Metal, ceramic, plastic products

Information described in this material is current as of October 2016.

Product specifications are subject to change without prior notice due to improvements or other reasons. This document has been carefully prepared and the information contained is believed to be accurate. In rare cases, however, there may be inaccuracies such as text errors. Before using these products, always contact us for the delivery specification sheet to check the latest specifications.

The product warranty is valid for one year after delivery and is limited to product repair or replacement for defects discovered and reported to us within that one year period. However, even if within the warranty period we accept absolutely no liability for any loss caused by natural disasters or improper product use. Copying or reprinting the contents described in this material in whole or in part is prohibited without our prior permission.

# AMAMAI

www.hamamatsu.com

HAMAMATSU PHOTONICS K.K., Solid State Division

1126-1 Ichino-cho, Higashi-ku, Hamamatsu City, 435-8558 Japan, Telephone: (81) 53-434-3311, Fax: (81) 53-434-5184 1126-1 Ichino-cho, Higashi-ku, Hamamatsu City, 435-8558 Japan, Ielephone: (81) 53-434-3311, Fax: (81) 53-434-5184

U.S.A.: Hamamatsu Corporation: 360 Foothill Road, Bridgewater, N.J. 08807, U.S.A., Telephone: (1) 908-231-0960, Fax: (1) 908-231-1218

Germany: Hamamatsu Photonics Deutschland GmbH: Arzbergerstr. 10, D-82211 Herrsching am Ammersee, Germany, Telephone: (49) 8152-375-0, Fax: (49) 8152-265-8

France: Hamamatsu Photonics France S.A.R.L.: 19, Rue du Saule Trapu, Parc du Moulin de Massy, 91882 Massy Cedex, France, Telephone: 33-(1) 69 53 71 00, Fax: 33-(1) 69 53 71 10

United Kingdom: Hamamatsu Photonics UK Limited: 2 Howard Court, 10 Tewin Road, Welwyn Garden City, Hertfordshire AL7 1BW, United Kingdom, Telephone: (44) 1707-294888, Fax: (44) 1707-325777

North Europe: Hamamatsu Photonics Norden AB: Torshamnsgatan 35 16440 Kista, Sweden, Telephone: (46) 8-509-031-00, Fax: (46) 8-509-031-01

Italy: Hamamatsu Photonics Italia S.r.l.: Strada della Moia, 1 int. 6, 20020 Arese (Milano), Italy, Telephone: (39) 02-93581733, Fax: (39) 02-93581741

China: Hamamatsu Photonics (China) Co., Ltd.: B1201, Jiaming Center, No.27 Dongsanhuan Beilu, Chaoyang District, Beijing 100020, China, Telephone: (86) 10-6586-6006, Fax: (86) 10-6586-2866